





LIFETIME WARRANTY

*The pictures and products contained in this booklet are proprietary and cannot be copied or used without the explicit written permission of Superior Plastic Products Inc.



While there is a broad selection of boxed sections, railing can be custom cut to your specifications. All railing parts are precut to exact size. Routed holes are consistent and sized with close tolerance providing not only great fit but a quality look, as well. We use only aluminum channels for reinforcements and stainless steel screws

1000 Series T-Rail or 3000 Series Newport and your choice of baluster

- All railing systems are 100% vinyl
- Never need painting
- Won't rot, crack, or peel
- No splinters
- Choose from fourteen styles or mix and match
- Boxed, they are available in:

36" or 42" height and 4', 6', 8', or 10' length or 32° - 36° step in 4', 6', 8' length

- Porch posts and newel posts are sold seperately
- Custom lengths are available
- Gates are available in all sizes
- Easy installation
- Alluminum reinforced top and bottom rails for added strength



Custom radiuses are available

Superior Systems has been designing vinyl products for over 20 years and is committed to developing innovative products that are not only built to last, but are also easily installed and maintenance - free.



Table of Contents


	1000 Series T-Rail	2
	3000 Series Newport Rail	3
	Kinzer	4
	Heritage	5
	Traditional	6
	Oxford	7
	Lincoln	8
	Madison	9
	Model & Victorian	10
	York & Witmer	11
	Round Columns	12-13
	Post Accessories	13
	Porch Posts	14
	Newel Posts & Caps	15
	Balusters	15
	Installation Accessories	16
	Mix & Match	17
	Secondary Handrail	18-19
	Glass	20
-	Fairmont	21
	Williamsburg	22

22



Classic styling & crisp detail for the look of your choice

1000 Series



















Brackets



Step Railing Mounting Brackets.







Optional Railing Mounting Bracket Wedge Sets Angle bracket adaptors are available.



10" Round Column Step Rail Wedge



45° Wedge

6", 8" & 10" Round Wedge



221/2° Wedge

Bracket



Complete set, 2 tops and 2 bottoms.

Universal Step T- Rail Bracket 2x4 Mounting

Bracket







12" Step Rail **Bottom Sleeve Over**

3000 Series













22° Wedge Set

Universal Step Newport Bracket

Bracket



2x4 Mounting Bracket


10" Round Column Step Rail Bracket Wedge



12" Step Rail Sleeve Over

Kinzer






Almond White Gray Tan



Aluminum reinforced top and bottom rails for improved strength.

Heritaae








Tan

Gray



Almond


Hidden screw brackets to mount on straight runs and step railing are included with boxed sections.



Traditional



Traditional Porch Post • Traditional Balusters • Square Newel Posts









Curved railing is available in custom radiuses.

Tan

Oxford



Square Newel Post • Oxford Balusters








Superior Railing Sections are tested in accordance with Section 4.2 (Structural Testing of Guardrail Systems) of the ICC-ES AC174 (July 1, 2006).


Materials used meet ASTM 964-02-6.7 specifications for extrusion.



Not available in 30" high

incoln





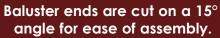
Raised Panel Post

White





Balusters fit snugly into routed rails.




Madison



<u>Traditional Porch</u> Posts • Madison Balusters • Square Newel Posts



Angle bracket adaptors are also available.



Model & Victorian



convenient to cover the miscut.

Victorian


York & Witmer





Powder coated heavy wall aluminum balusters are available in round or square profiles.





Round Columns





White



Tan







Almond

Structural round 108" and 120" columns feature a unique plate system with hardware included.











Round Columns

- Plain structural round 108" and 120" long columns feature a unique plate system with hardware included.
- Fluted posts available in custom lengths up to 120".
- Posts do not have seam lines.
- Structural post load: Maximum 18,000 lbs. Uplift approx. 1,600 lbs maxi-
- Available in White, (Tan, Almond and Clay in 120" long only).

Round Column



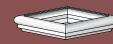


Aluminum Top & Bottom Round Column Plates





Aluminum Bottom Square Column Plate



Top Square Column Trim Ring








Top & Bottom Round Column Trim





Top & Bottom Square Column Trim





White



Covering for Wood Posts

Porch Post Accessories



Gingerbread Scroll



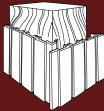
Trim Rail 12" High Available in 4 different styles



134"Sq. Half



1¾"Sq. Full Trim Rail Mounting Brackets



Beachdale Cladding 8½' or 10' Long

4" x 4" 4" x 6"

6" x 6" 8" x 8"

Trim Bracket available. Also available in smooth



Post Sleeve 9' or 11' Long 6" x 6"



8" x 8" 10" x 10" 12" x 12" No Trim available.



6" & 8" Straight

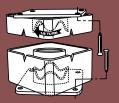


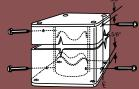
8" Fluted Tapered

8" X 9' Square 13



Mounting Options for Structural Porch Posts





ond

- Poly Spacer
- Available for all posts except Classic.
- Available in White, Tan, Gray and Clay.

Cross section with poly spacers



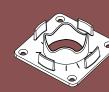


Powder Coated Aluminum Post Plates (Patented)

- Stainless Steel Spacer
- Available only for Classic, Colonial and Traditional
- 108" long only
- Available in White, Tan and Clay.

Cross section with stainless steel spacers



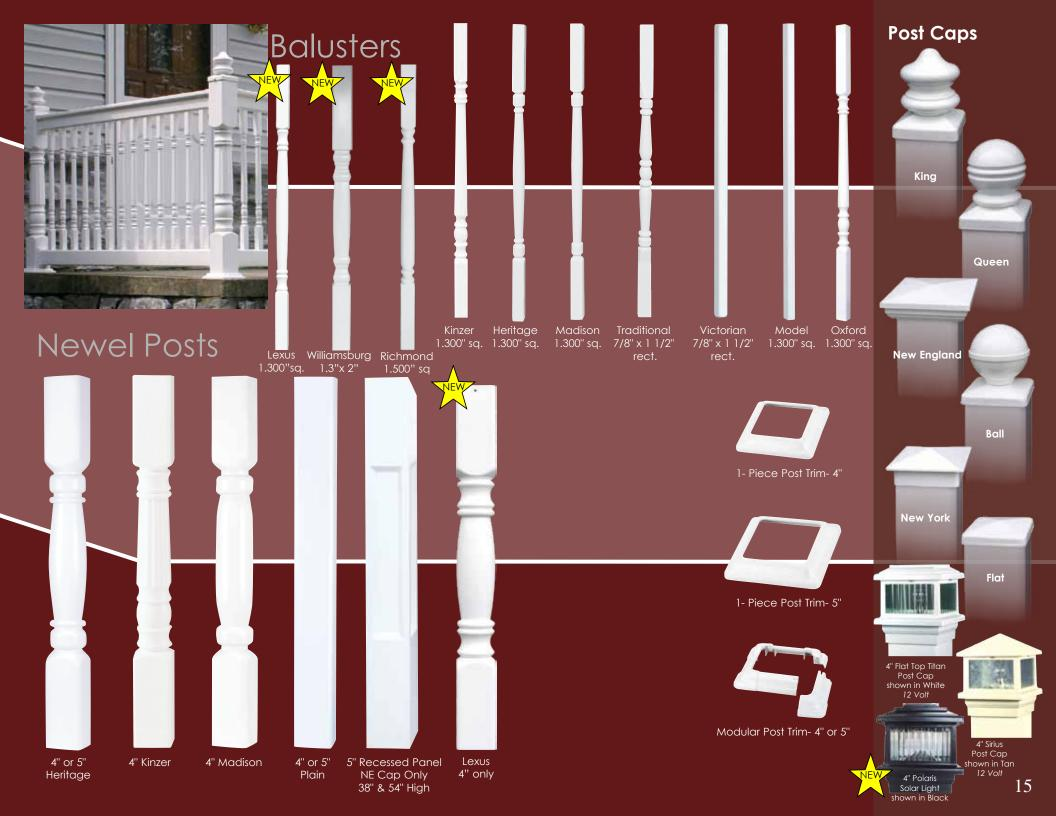


Powder Coated **Aluminum Post Plates**

Series	Post Sizes	Post Lengths	Maximum Weight	Maximum Uplift	
100 Series	4''	104" or 108"	10,500 lbs.	1,550 lbs.	
100 selles	5"	104" or 108"	15,500 lbs.	1,475 lbs.	
	4''	108"	7,500 lbs.	1,600 lbs.	
400 Series	4½"	108"	11,800 lbs.	1,750 lbs.	
	5"	108"	10,500 lbs.	1,800 lbs.	

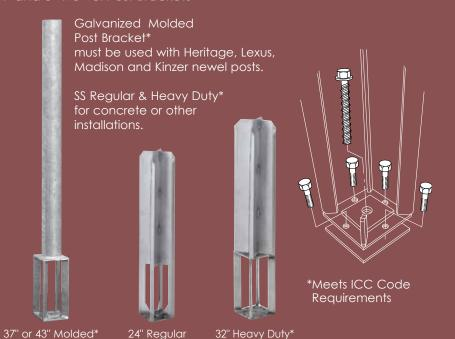
- Structural posts have full length extruded aluminum inserts.
- Post Plates are included with all posts, with Tapcon® screws included for concrete.
- All post styles are also available as non-structural.

Kin	aditional	Colonial R	aised Panel	Heritage	Plain	Oxford	Classic	Lexus Richmo
14	Available in 4" and 5"	Available in 4" and 5"	Available in 5" only	Available in 4" and 5"	Available in 4" and 5"	Available in 4" and 5"	Available in 4 1/2" only	Available in 5" only Available in 5" only



Boxed Railing Sections

4" and 5" Newel Post Brackets



Boxed Railing Sections Include:

- Top rail, bottom rail, balusters, mounting brackets and hardware.
- Brackets to mount on straight runs and step railing are included.
- Comes in 4', 6', 8' & 10' sections, 36" or 42" high.
- Also available in 4', 6' and 8' step sections (32° or 36°).
- Installation instructions included.



7. Step railir ing, making s parallel to th in the railing between the sary to sho have an int tions are c a 32° pitcl both ends

Porch posts and newel posts are sold separately

Newel Post Stainless Steel Bracket Adaptor

For wood deck installations (not required on concrete decks) (Meets ICC Code for AC174 1 or 2 story family dwelling.)



Bottom Rail Stabilizer



2" to 31/2" rail clearance

Aluminum Rods for Added Baluster Strength



Extruded aluminum inserts to add strength to design railing balusters are available. These come in 5/8" OD (heavy wall). 31" and 37" lengths available.

5" Base Plate



5" base plate to use on wood decks and porches for interim (short) posts. (Meets ICC Code for AC174 1 or 2 story family dwelling).

Mix & Match



Colonial Porch Posts • 1000 Series "T" Rail • Model Balusters Square Newel Posts • King Newel Post Caps



1000 Series "T" Rail • Madison Newel Posts New York Post Caps • Madison Balusters (Railing has been added to previously existing columns)



10" Round Columns • 3000 Series Newport RailSquare Newel Posts • New England Post CapsTraditional Balusters



Traditional Porch Posts • 1000 Series "T" Rail Madison Balusters

Mix & Match Porch Posts or Round Columns, Rails, Balusters & Newel Posts to achieve your own custom look. Select Newel Post Caps to complete your style.

Secondary Handrails

Designed to satisfy secondary handrail requirements or to "stand alone", this new product from Superior Systems has the same integrity in fabrication and good looks as the other 100% vinyl products in the line. Available in your choice of 1½" or 2" handrail. Includes five different radius elbows, several styles of returns and more.

1½" railing systems are available in White, Tan, Almond and Clay.
2" is available in White only.

Easy to follow installation instructions are included with each length of railing. Manufacturer's support is only a phone call away.



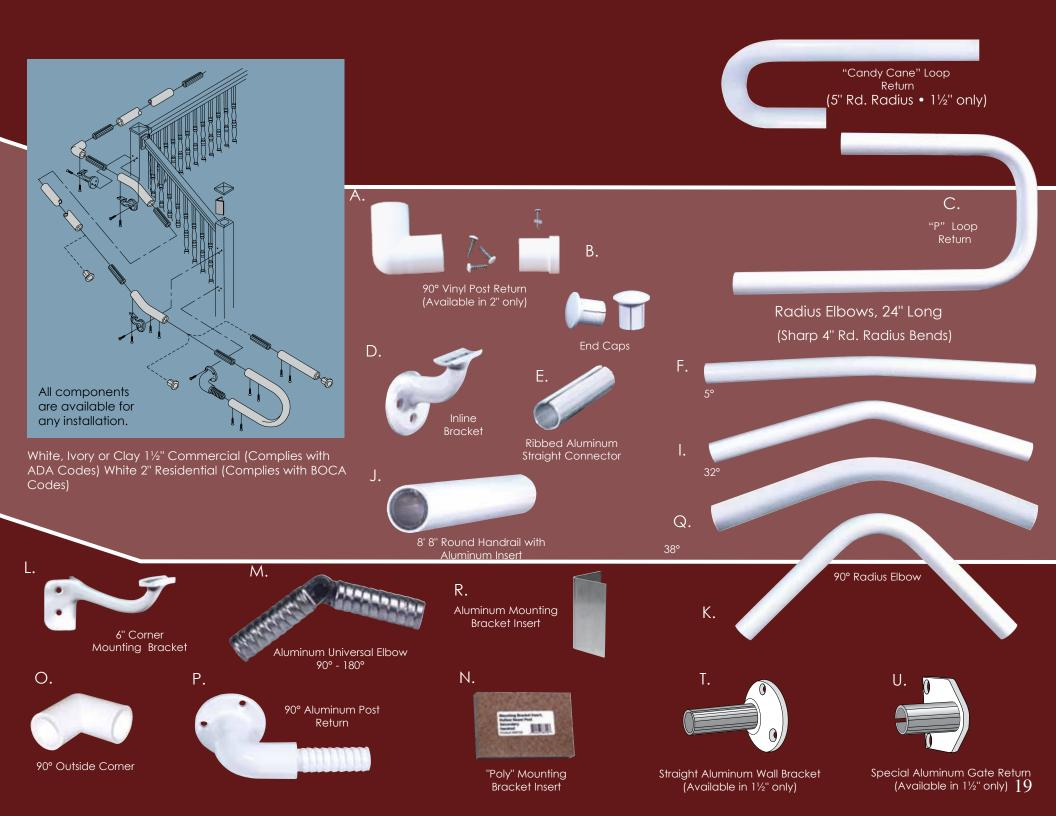












Glass



Tempered Glass 5/16" x 4" x 31"

not recommended for step sections

Available only in 36"





Fairmount

Portland

1½" sq.

Fairmount I Fairmount II

1.375" sq.

1¾" sq.



Close up of Fairmount II wood grain

Lexus

Williamsburg

The Lexus is designed to use with the 1000 or the 3000 series railing. Available in 4" Newel post and 5" Porch post only



The Williamsburg is designed to use with the 1000 or the 3000 series railing. Available as a railing and trim rail only. Not available with Porch post or Newel post



Vinyl Skirting

Lattice skirting and Imperial skirting are attractive, long-lasting options for covering areas beneath a deck or porch.



1" Lattice Skirting

(flat)

292" Lattice Skirting

(flat)



(3-D)



